

17 March 2014

AFRIFORUM BLUE AND GREEN DROP BRANCH PROJECT 2014

Compiled by Julius Kleynhans Head: Environmental Affairs AfriForum

Introduction

The civil rights organisation AfriForum launched its own national Blue and Green Drop Branch Project on 18 February 2014.

The project formed part of an initiative to test the quality of potable and treated water in the municipalities of its 125 branches across the country. The project aimed to evaluate water quality in municipalities to ensure that quality complied with national standards, in order to promote the sustainability and conservation of this critical resource.

The project tested potable (Blue Drop) and sewage water (Green Drop) quality at various sources of public drinking water and at the outlets of waste water treatment facilities.

Local authorities and the media accompanied the test teams across the country in order to ensure the validity of the tests.

Water samples were tested by independent SANAS accredited laboratories.

The Facts

The government has a constitutional obligation to provide clean drinking water to the country's citizens. Legislation indicates that drinking water must be provided to all communities and at a specific quality standard.

With government being the custodian of all water in South Africa, AfriForum is concerned by the way water is being managed, conserved and protected. Statistics show that approximately 40% of clean drinking water is lost due to theft, bad management or leakages. It is estimated that Non-Revenue Water from Municipal water supply systems is approximately 1 580 million m³ per annum representing 36.8% of the total municipal water supplied (approximately 4 300 million m³/annum). Of this, 25.4% is considered to be losses through physical leakage. 55% of municipalities are unaware that this is an issue.

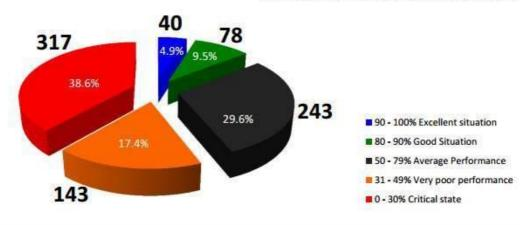




The Department of Water Affairs (DWA) indicated that only 98 local municipalities have been rewarded Blue Drop status in 2012. 14 municipalities were flagged as they provided unsafe tap water.

The DWA Green Drop report indicated out of 821 Waste Water Treatment Works, 40 were in excellent condition, 78 in good condition and the rest were average to poor, of which 317 plants were in critical condition. This contributes to high sewage pollution levels and eutrophication in our natural water systems. Water quality is deteriorating, leaving 82% of our rivers threatened and 44% are critically endangered. This clearly indicates a managerial problem.

National Green Drop Results for 2010/11



Green Drop Results, Department of Water Affairs, 2011.

It has been estimated that the cost of dealing with all diarrhoea-related illnesses in South Africa (much of which is a direct result of poor water and sanitation services) is around R6 billion per year in direct medical costs and R39 billion per year in lost economic production, more than the total amount that would be needed to provide free water infrastructure to everyone in the country.

With an increasing backlog of over R7 billion to address the water infrastructure issues in South Africa, it seems clear that local government is failing to manage water services and maintain infrastructure and DWA is failing to enforce compliance and to meet supply and demand needs pro-actively.

75% of water assets were constructed between 1960 and 1990. Infrastructure is approximately 39 years old, making the need for replacement dire.





The main indicators for an impending water crisis in the country are the following:

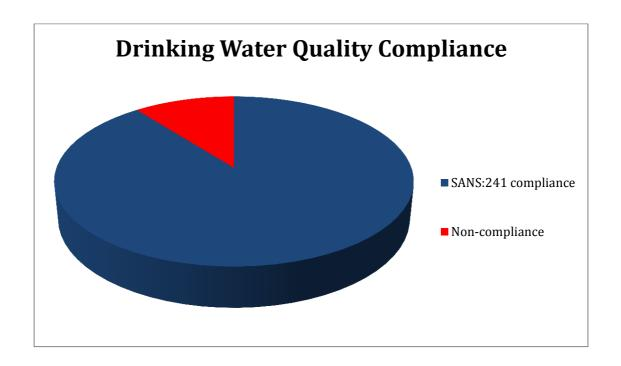
- Decaying infrastructure;
- Water theft;
- Failure to achieve demand management targets;
- Poor enforcement;
- Bad policies;
- Corruption;
- Failing municipal management;
- Leaks;
- Lack of water conservation;
- Deteriorating water quality; and
- The loss of essential skills.

Results

The results for the Blue and Green Drop Project are as follows:

Blue Drop Report

In the Blue Drop Report, 107 branches and 7 additional towns participated successfully in the project. 11 municipalities did not comply with drinking water quality standards according to the SANS241 results chart.







Branch	Municipality	Province	Blue Drop AfriForum 2013	Blue Drop AfriForum 2014
Apies River Valley	Tshwane Metro	Gauteng	SANS:241 Compliant	SANS:241 Compliant
Amanzimtoti	eThekweni LM	KwaZulu-Natal		SANS:241 Compliant
Arcadia	Tshwane Metro	Gauteng	SANS:241 Compliant	SANS:241 Compliant
Belfast-Dullstroom	Emakhazeni LM	Mapumalanga	SANS:241 Compliant	SANS:241 Compliant
Bloemfontein	Mangaung Metro	Free State	·	SANS:241 Compliant
Beaufort West	Beaufort West LM	Western Cape	SANS:241 Compliant	SANS:241 Compliant
Bothaville	Nala LM	Free State	SANS:241 Compliant	SANS:241 Compliant
Brits	Madibeng LM	North-West		SANS:241 Compliant
Bultfontein	Tshwane Metro	Gauteng		SANS:241 Compliant
Carolina	Albert Luthuli LM	Mpumalanga	SANS:241 Compliant	SANS: 241 Compliant
Cederberg	Cederberg LM	Western Cape		SANS:241 Compliant
Citrusdal	Cederberg LM	Western Cape		SANS:241 Compliant
Christiana	Lekwa-Teemane LM	North-West		SANS:241 Compliant
De Mond (Hermanus)	Overstrand LM	Western Cape		SANS:241 Compliant
Drakensberg	Sakhisizwe LM	Eastern Cape		Awaiting results
Dealesville	Tokologo LM	Free State		Awaiting results
Durban Highway	eThekwini LM	KwaZulu-Natal		SANS:241 Compliant
Ermelo	Msukaligwa LM	Mpumalanga	SANS:241 Compliant	SANS:241 Compliant
Elliot	Sakhisizwe LM	Eastern Cape	1 E. coli	Awaiting results
Ellisras	Laphalale LM	Limpopo	SANS:241	SANS:241





			Compliant	Compliant
Frankfort - Mafube	Mafube LM	Free State	SANS:241	SANS:241
			Compliant SANS:241	Compliant SANS:241
Garries	Kamiesberg LM	Northern Cape	Compliant	Compliant
			Comptiant	Awaiting
Graskop	Thaba Chweu LM	Mpumalanga		results
	Elias Motsoaledi		. –	SANS:241
Groblersdal	LM	Limpopo	4 E. coli	Compliant
Garsfontein	Tshwane Metro	Gauteng		SANS:241
Garsioneeni	TSHWAITE MEETO	Guateris		Compliant
Grootvlei East	Tshwane Metro	Gauteng	SANS:241	SANS:241
			Compliant	Compliant
Hartbeespoort	Madibeng LM	North-West	SANS:241	SANS:241
	-		Compliant	Compliant SANS:241
Hartenbos	Mosselbay LM	Western Cape		Compliant
				SANS:241
Heidelberg	Hessequa LM	Western Cape		Compliant
				SANS:241
Heidelberg	Lesedi LM	Gauteng		Compliant
			SANS:241	SANS:241
Hennops River	Tshwane Metro	Gauteng	Compliant	Compliant
11	T.L	C 1	SANS:241	SANS:241
Hercules	Tshwane Metro	Gauteng	Compliant	Compliant
Hortzogvillo	Tokologo I M	Eroo Stato	14 Nitrato	4 E. coli & 14
Hertzogville	Tokologo LM	Free State	14 Nitrate	Nitrate
	-		14 Nitrate	Nitrate SANS:241
Hertzogville Honingnestkrans	Tokologo LM Tshwane Metro	Free State Gauteng		Nitrate SANS:241 Compliant
Honingnestkrans	Tshwane Metro	Gauteng	SANS:241	Nitrate SANS:241 Compliant SANS:241
	-			Nitrate SANS:241 Compliant SANS:241 Compliant
Honingnestkrans	Tshwane Metro	Gauteng Eastern Cape	SANS:241	Nitrate SANS:241 Compliant SANS:241 Compliant SANS:241
Honingnestkrans Jeffreys Bay	Tshwane Metro Kouga LM	Gauteng	SANS:241	Nitrate SANS:241 Compliant SANS:241 Compliant SANS:241 Compliant
Honingnestkrans Jeffreys Bay	Tshwane Metro Kouga LM	Gauteng Eastern Cape	SANS:241	Nitrate SANS:241 Compliant SANS:241 Compliant SANS:241 Compliant SANS:241 Compliant
Honingnestkrans Jeffreys Bay Kameeldrift	Tshwane Metro Kouga LM Tshwane Metro	Gauteng Eastern Cape Gauteng Northern Cape	SANS:241	Nitrate SANS:241 Compliant SANS:241 Compliant SANS:241 Compliant SANS:241 Compliant SANS:241 Compliant
Honingnestkrans Jeffreys Bay Kameeldrift	Tshwane Metro Kouga LM Tshwane Metro	Gauteng Eastern Cape Gauteng	SANS:241	Nitrate SANS:241 Compliant SANS:241 Compliant SANS:241 Compliant SANS:241 Compliant SANS:241 Compliant SANS:241
Honingnestkrans Jeffreys Bay Kameeldrift Kathu Kammieskroon	Tshwane Metro Kouga LM Tshwane Metro Gamagara LM Kammieskroon LM	Gauteng Eastern Cape Gauteng Northern Cape Northern Cape	SANS:241 Compliant	Nitrate SANS:241 Compliant SANS:241 Compliant SANS:241 Compliant SANS:241 Compliant SANS:241 Compliant Compliant
Honingnestkrans Jeffreys Bay Kameeldrift Kathu	Tshwane Metro Kouga LM Tshwane Metro Gamagara LM	Gauteng Eastern Cape Gauteng Northern Cape	SANS:241 Compliant	Nitrate SANS:241 Compliant SANS:241 Compliant SANS:241 Compliant SANS:241 Compliant SANS:241 Compliant SANS:241 Compliant SANS:241
Honingnestkrans Jeffreys Bay Kameeldrift Kathu Kammieskroon Kimberley	Tshwane Metro Kouga LM Tshwane Metro Gamagara LM Kammieskroon LM Sol Plaatje LM	Gauteng Eastern Cape Gauteng Northern Cape Northern Cape Northern Cape	SANS:241 Compliant	Nitrate SANS:241 Compliant Compliant
Honingnestkrans Jeffreys Bay Kameeldrift Kathu Kammieskroon	Tshwane Metro Kouga LM Tshwane Metro Gamagara LM Kammieskroon LM	Gauteng Eastern Cape Gauteng Northern Cape Northern Cape	SANS:241 Compliant	Nitrate SANS:241 Compliant SANS:241
Honingnestkrans Jeffreys Bay Kameeldrift Kathu Kammieskroon Kimberley	Tshwane Metro Kouga LM Tshwane Metro Gamagara LM Kammieskroon LM Sol Plaatje LM	Gauteng Eastern Cape Gauteng Northern Cape Northern Cape Northern Cape	SANS:241 Compliant	Nitrate SANS:241 Compliant Compliant
Honingnestkrans Jeffreys Bay Kameeldrift Kathu Kammieskroon Kimberley	Tshwane Metro Kouga LM Tshwane Metro Gamagara LM Kammieskroon LM Sol Plaatje LM	Gauteng Eastern Cape Gauteng Northern Cape Northern Cape Northern Cape	SANS:241 Compliant	Nitrate SANS:241 Compliant
Honingnestkrans Jeffreys Bay Kameeldrift Kathu Kammieskroon Kimberley Klerksdorp	Tshwane Metro Kouga LM Tshwane Metro Gamagara LM Kammieskroon LM Sol Plaatje LM City of Matlosana	Gauteng Eastern Cape Gauteng Northern Cape Northern Cape Northern Cape Northern Cape	SANS:241 Compliant	Nitrate SANS:241 Compliant SANS: 241 Compliant SANS: 241 Compliant SANS: 241 Compliant SANS: 241 Compliant
Honingnestkrans Jeffreys Bay Kameeldrift Kathu Kammieskroon Kimberley	Tshwane Metro Kouga LM Tshwane Metro Gamagara LM Kammieskroon LM Sol Plaatje LM	Gauteng Eastern Cape Gauteng Northern Cape Northern Cape Northern Cape	SANS:241 Compliant	Nitrate SANS:241 Compliant SANS: 241 Compliant 10 (Kareedouw) /23 (Stormsrivier)
Honingnestkrans Jeffreys Bay Kameeldrift Kathu Kammieskroon Kimberley Klerksdorp	Tshwane Metro Kouga LM Tshwane Metro Gamagara LM Kammieskroon LM Sol Plaatje LM City of Matlosana	Gauteng Eastern Cape Gauteng Northern Cape Northern Cape Northern Cape Northern Cape	SANS:241 Compliant	Nitrate SANS:241 Compliant 10 (Kareedouw) /23 (Stormsrivier) ucf E. coli/100
Honingnestkrans Jeffreys Bay Kameeldrift Kathu Kammieskroon Kimberley Klerksdorp	Tshwane Metro Kouga LM Tshwane Metro Gamagara LM Kammieskroon LM Sol Plaatje LM City of Matlosana	Gauteng Eastern Cape Gauteng Northern Cape Northern Cape Northern Cape Northern Cape	SANS:241 Compliant SANS: 241 Compliant	Nitrate SANS:241 Compliant SANS: 241 Compliant 10 (Kareedouw) /23 (Stormsrivier) ucf E. coli/100 ml
Honingnestkrans Jeffreys Bay Kameeldrift Kathu Kammieskroon Kimberley Klerksdorp	Tshwane Metro Kouga LM Tshwane Metro Gamagara LM Kammieskroon LM Sol Plaatje LM City of Matlosana Kou-Kamma LM	Gauteng Eastern Cape Gauteng Northern Cape Northern Cape Northern Cape Northern Cape	SANS: 241 Compliant SANS: 241 Compliant -	Nitrate SANS:241 Compliant 10 (Kareedouw) /23 (Stormsrivier) ucf E. coli/100 ml SANS:241
Honingnestkrans Jeffreys Bay Kameeldrift Kathu Kammieskroon Kimberley Klerksdorp Kou-kamma	Tshwane Metro Kouga LM Tshwane Metro Gamagara LM Kammieskroon LM Sol Plaatje LM City of Matlosana	Gauteng Eastern Cape Gauteng Northern Cape Northern Cape Northern Cape North-West Eastern Cape	SANS: 241 Compliant SANS: 241 Compliant - SANS: 241 Compliant	Nitrate SANS:241 Compliant SANS: 241 Compliant SANS: 241 Compliant SANS: 241 Compliant 10 (Kareedouw) /23 (Stormsrivier) ucf E. coli/100 ml SANS:241 Compliant
Honingnestkrans Jeffreys Bay Kameeldrift Kathu Kammieskroon Kimberley Klerksdorp Kou-kamma	Tshwane Metro Kouga LM Tshwane Metro Gamagara LM Kammieskroon LM Sol Plaatje LM City of Matlosana Kou-Kamma LM	Gauteng Eastern Cape Gauteng Northern Cape Northern Cape Northern Cape North-West Eastern Cape	SANS: 241 Compliant SANS: 241 Compliant -	Nitrate SANS:241 Compliant 10 (Kareedouw) /23 (Stormsrivier) ucf E. coli/100 ml SANS:241





Ladismith	Kannaland LM	Western Cape		SANS:241 Compliant
			SANS:241	SANS:241
Langberg	Wizenberg LM	Western Cape	Compliant	Compliant
	B		- Compare	SANS:241
Lichtenburg	Ditsobotla LM	North-West		Compliant
Langkloof		F	SANS:241	SANS:241
(Joubertina)	Kou-Kamma LM	Eastern Cape	Compliant	Compliant
Leeuwfontein	Tshwane Metro	Gauteng		SANS:241
Leeuwiontein	I SIIWalle Metio	Gauterig		Compliant
Louis Trichardt	Makhado LM	Limpopo		SANS:241
Louis Tricharde	Makilado LM	Ештроро		Compliant
Lydenburg	Thaba Chweu LM	Mpumalanga	SANS:241	SANS:241
	Thaba Chivea Em	mpamatanga	Compliant	Compliant
Magalies	Madibeng LM	North-West		SANS:241
(Mooinooi)				Compliant
Magaliesburg	Mogale City LM	Gauteng		SANS:241
		3	CANC 244	Compliant
Marble Hall	Sekhukhune DM	Limpopo	SANS:241	SANS:241
		' '	Compliant SANS:241	Compliant
Margate	Hibiscus Coast LM	KwaZulu-Natal		SANS:241
		KwaZulu-Natal S	Compliant	Compliant SANS:241
Machadu	Emakhazeni LM	Mpumalanga	5 Cadmium	Compliant
	Inxuba Yethemba		SANS:241	Awaiting
Middelburg (EC)	LM	Eastern Cape	Compliant	results
			SANS:241	SANS:241
Middelburg (M)	Steve Tshwete LM	Mpumalanga	Compliant	Compliant
			SANS:241	SANS:241
Moreleta Park	Tshwane Metro	Gauteng	Compliant	Compliant
Masina	Aturina I At	Limnono	SANS:241	Awaiting
Mesina	Musina LM	Limpopo	Compliant	results
Mossel Bay	Mosselbay LM	Western Cape	SANS:241	SANS:241
Mosset Day	MUSSELDAY LM	western cape	Compliant	Compliant
Naboomspruit	Mookgophong LM	Limpopo	SANS: 241	SANS:241
Haboomspraic	Mookgophong LM	Еппроро	Compliant	Compliant
Nylstroom	Modimolle LM	Limpopo	SANS:241	SANS:241
11700100111	modifficate 2m	2	Compliant	Compliant
Olifantshoek	Gamagara LM	Northern Cape	SANS:241	SANS:241
			Compliant	Compliant
Oudtshoorn	Oudtshoorn LM	Western Cape	SANS:241	SANS:241
			Compliant	Compliant
Oviston	Oviston LM	Eastern Cape		SANS:241 Compliant
Paulpietersburg				SANS:241
(eDumbe)	eDumbe LM	KwaZulu-Natal		Compliant
,				SANS:241
Parys	Ngwathe LM	Free State		Compliant
D	NII	F 6		SANS:241
Petrus Steyn	Nketoana LM	Free State		Compliant
Phalaborwa	Ba-Phalaborwa	Limpopo		SANS:241
. natabol wa	Da i Hatabol wa	-mpopo		3/31 13. £ T I





	LM			Compliant
Piet Retief	Mkhondo LM	Mpumalanga		SANS:241 Compliant
Pietersburg	Polokwane LM	Limpopo	SANS:241 Compliant	4 Units of E. coli/100 ml
Pongola	uPongola LM	KwaZulu-Natal		SANS:241 Compliant
Port Elizabeth	Nelson Mandela Metro	Eastern Cape	SANS:241 Compliant	SANS:241 Compliant
Potchefstroom	Tlokwe LM	North-West		SANS:241 Compliant
Potgietersrus	Mogalakwena LM	Limpopo	SANS:241 Compliant	SANS:241 Compliant
Rayton - Cullinan	Tshwane Metro	Gauteng		SANS:241 Compliant
Rustenburg	Rustenburg LM	North-West		SANS:241 Compliant
Sannieshof	Tswaing LM	North-West		SANS:241 Compliant
Sasolburg	Metsimaholo LM	Free State		SANS:241 Compliant
Scottburgh	Umdoni LM	KwaZulu-Natal		SANS:241 Compliant
Stella	Naledi LM	North-West		140 E. Coli + 18 Nitrate
Secunda	Govan Mbeki LM	Mpumalanga		SANS:241 Compliant
Standerton	Lekwa LM	Mpumalanga		Colour exceeds limits but water not unhealthy
Silverton	Tshwane Metro	Gauteng		SANS:241 Compliant
Springbok	Nama Khoi LM	Northern Cape		SANS:241 Compliant
Springs	Ekurhuleni Metro	Gauteng		SANS:241 Compliant
Steynsburg	Gariep LM	Eastern Cape		SANS:241 Compliant
Swartruggens	Kgetlengriver LM	North-West		36 E. coli
Thabazimbi	Thabazimbi LM	Limpopo	SANS:241 Compliant	SANS:241 Compliant
Tzaneen	Greater Tzaneen LM	Limpopo	SANS:241 Compliant	SANS:241 Compliant
Tsitsikama (Stormsrivier)	Kou-Kamma LM	Eastern Cape	·	SANS:241 Compliant
Upington	Khara Hais LM	Northern Cape	SANS:241 Compliant	SANS:241 Compliant
Utrecht	eMadlangeni LM	KwaZulu-Natal		SANS:241 Compliant





Uilenkraalsmond		Western Cape		SANS:241 Compliant
		_		SANS:241
Vanderbijlpark	Emfuleni LM	Gauteng		Compliant
Vaalbarta		Northorn Cono		Awaiting
Vaalharts		Northern Cape		results
Volksrust	Tshwane Metro	Mpumalanga		SANS:241
VOIKSIUSE	TSHWalle Metro	Mpumatanga		Compliant
Vredenburg	Saldanah Bay LM	Free State		SANS:241
	Saturalian Bay Em	1100 31410		Compliant
Vredendal	Matzikama LM	Western Cape	SANS:241	SANS:241
(Matzikama)			Compliant	Compliant
Vryburg	Naledi LM	North-West		4 units of E. coli/100 ml
Vryheid	Abaqulusi LM	KwaZulu-Natal		SANS:241
Viyileid	Abaquiusi LM	Kwazutu-Natat		Compliant
Warmbaths	Bela-Bela LM	Limpopo	SANS:241	SANS:241
Wallibaciis	Deta Deta DN	Еппроро	Compliant	Compliant
Saldanha	Saldanah Bay LM	Western Cape		Awaiting
- Jakaanna		Western eape		results
Williston	Karoo Hoogland	Northern Cape	SANS:241	Awaiting
	LM		Compliant	results
MP(I) I		Mpumalanga		11 Total
Witbank	Masilonyana LM			Organic
				Carbon SANS: 241
Zambezi	Tshwane Metro	Gauteng		Compliant
	Ramotshere		SANS: 241	SANS: 241
Zeerust	Moiloa LM	North-West	Compliant	Compliant
	Molloa LM		Compliant	Comptiant
Extra Requested T	owns			
Mafikeng	Mafikeng			2 E. coli
Melville	Johannesburg			SANS: 241
Metvitte	Metro			Compliant
Auckland Park	Johannesburg			SANS: 241
	Metro			Compliant
Coligny	Ditsobotla LM			4 E. coli
Ventersdorp	Ventersdorp LM			SANS:241 Compliant
Delareyville	Tswaing LM			12 Nitrate
	Johannesburg			SANS:241
Morningside	Metro			Compliant
	Metro			Compliant

Letters have been sent to those municipalities who are not compliant. AfriForum will monitor the compliance and take the necessary steps in case these municipalities fail to rectify the water quality issues.





Green Drop Report

The Green Drop Report was very successful, although it held some implications to ensure credibility. Water samples were taken upstream from the point of discharge at the WWTW and downstream from the WWTW. The results indicated that in some municipalities, water was more polluted upstream due to failing infrastructure and untreated sewage (contained >1 000 000 E. coli/100 ml water) pouring out of manholes and pump stations into our natural resources.



Pumpstation in Lydenburg, Thab Chweu Local Municipality, Mpumalanga, November 2013.







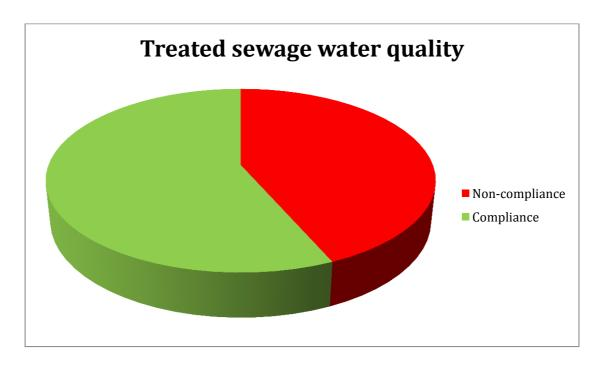
Manhole in Lydenburg, Thab Chweu Local Municipality, Mpumalanga, November 2013.

The Green Drop Report tested 100 towns throughout the country; 76 tests were successfully conducted. As of 16 March 2014 we are still awaiting results for 19 towns. Results for 4 towns were discarded because the labs did not receive the samples within in the specified time-frame needed for accurate biological sample measurement.

However, 33 of the current 76 areas are not complying with the national standards and are polluting our natural water resources which poses a threat to the health of local communities and communities downstream, food security and ecosystem health.







Branch	Municipality	Province	Green Drop AfriForum 2013	Green Drop AfriForum 2014
Apiesriviervallei	Tshwane Metro	Gauteng	> 77 000	85 000
Amanzimtoti	eThekweni LM	KwaZulu- Natal		> 2 040
Belfast-Dullstroom	Emakhazeni LM	Mpumalanga	> 19 000	Outstanding
Bloemfontein	Mangaung Metro	Free State		Outstanding
Beaufort Wes	Beaufort West LM	Western Cape		Green Drop
Bothaville	Nala LM	Free State	> 120 000	> 690 000
Bethlehem	Dihlabeng LM	Free State		Green Drop
Brandfort	Masilonyana LM	Free State	> 1 000 000	Outstanding
Brits	Madibeng LM	North West	> 1 000 000	> 610 000
Burgersdorp	Gariep LM	Eastern Cape		Outstanding
Carolina	Albert Luthuli LM	Mpumalanga		Outstanding
Christiana	Lekwa-Teemane LM	North West		Outstanding
Daniëlskuil	Kgatelopele LM	Northern Cape		Green Drop
De Mond (Hermanus)	Overstrand LM	Western Cape		3600
Dealesville	Tokologo LM	Free State		Green Drop
Durban	eThekwini LM	KwaZulu-		Green Drop





		Natal		
Ermelo	Msukaligwa LM	Mpumalanga	Green Drop	310 000
Elliot	Sakhisizwe LM	Eastern Cape	> 36 000	Outstanding
Ellisras	Laphalale LM	Limpopo	Green Drop	Green Drop
Frankfort - Mafube	Mafube LM	Free State	Green Drop	Green Drop
Garries	Kamiesberg LM	Northern Cape		Green Drop
Graskop	Thaba Chweu LM	Mpumalanga		Outstanding
Groblersdal	Elias Motsoaledi LM	Limpopo	Green Drop	Green Drop
Hartbeespoort	Madibeng LM	North West	> 160 000	> 1 000 000
Hartenbos	Mosselbay LM	Western Cape		Green Drop
Heidelberg	Hessequa LM	Western Cape		Green Drop
Heidelberg	Lesedi LM	Gauteng		20 000
Hennopsrivier	Tshwane Metro	Gauteng	Green Drop	Green Drop
Hercules	Tshwane Metro	Gauteng	Green Drop	8 900
Hertzogville	Tokologo LM	Free State		Outstanding
Hopetown	Thembelihle LM	Northern Cape		Discarded
Jeffreysbaai	Kouga LM	Eastern Cape	> 34 000	Outstanding
Kameeldrift	Tshwane Metro	Gauteng		Outstanding
Kathu	Gamagara LM	Northern Cape		17 000
Kammieskroon	Kammieskroon LM	Northern Cape		Discarded
Kimberley	Sol Plaatje LM	Northern Cape	> 1 600	Discarded
Klerksdorp	City of Matlosana	North West	> 3 500	690 000
Kou-kamma	Kou-Kamma LM	Eastern Cape		Green Drop
Kroonstad	Moqhaka LM	Free State	Green Drop	Outstanding
Kuruman	Ga-Segonyana LM	Northern Cape		Discarded
Ladismith - Wes- Kaap	Kannaland LM	Western Cape		4 450
Langberg	Wizenberg LM	Western Cape		240 000
Lichtenburg	Ditsobotla LM	North West	> 120 000	59 000
Langkloof (Joubertina)	Kou-Kamma LM	Eastern Cape	Green Drop	11 500
Leeuwfontein	Tshwane Metro	Gauteng		Outstanding
Louis Trichardt	Makhado LM	Limpopo	> 40 000	Green Drop





Lydenburg	Thaba Chweu LM	Mpumalanga	> 1 000 000	Outstanding
Magalies (Mooinooi)	Madibeng LM	North West		Outstanding
Magaliesburg	Mogale City LM	Gauteng		530 000
Marble Hall	Sekhukhune DM	Limpopo	> 17 000	Green Drop
Margate	Hibiscus Coast LM	KwaZulu- Natal	> 10 000	Green Drop
Machadu	Emakhazeni LM	Mpumalanga	Green Drop	Green Drop
Middelburg - Oos- Kaap	Inxuba Yethemba LM	Eastern Cape		Green Drop
Middelburg Mpumalanga	Steve Tshwete LM	Mpumalanga		Outstanding
Mosselbaai	Mosselbay LM	Western Cape	Green Drop	Green Drop
Naboomspruit	Mookgophong LM	Limpopo	> 1 000 000	> 1 000 000
Nylstroom	Modimolle LM	Limpopo	> 29 000	310 000
Olifantshoek	Gamagara LM	Northern Cape	Green Drop	Green Drop
Oudtshoorn	Oudtshoorn LM	Western Cape		Green Drop
Paulpietersburg (eDumbe)	eDumbe LM	KwaZulu- Natal		Green Drop
Parys	Ngwathe LM	Free State		4 800
Petrus Steyn	Nketoana LM	Free State		14 000
Phalaborwa	Ba-Phalaborwa LM	Limpopo	> 110 000	1 300
Piet Retief	Mkhondo LM	Mpumalanga		Green Drop
Pietersburg	Polokwane LM	Limpopo		> 110 000
Pongola	uPongola LM	KwaZulu- Natal		Green Drop
Port Elizabeth	Nelson Mandela Metro	Eastern Cape		Green Drop
Potchefstroom	Tlokwe LM	North West	Green Drop	Green Drop
Potgietersrus	Mogalakwena LM	Limpopo	> 1 200	92 000
Rayton - Cullinan	Tshwane Metro	Gauteng		Green Drop
Rustenburg	Rustenburg LM	North West		Green Drop
Sasolburg	Metsimaholo LM	Free State		Green Drop
Scottburgh	Umdoni LM	KwaZulu- Natal		3 710
Secunda	Govan Mbeki LM	Mpumalanga	> 1 000 000	Outstanding
Standerton	Lekwa LM	Mpumalanga		Outstanding
Silverton	Tshwane Metro	Gauteng		2 400
Springbok	Nama Khoi LM	Northern Cape		1 250
Springs	Ekurhuleni Metro	Gauteng		2 400
Steynsburg	Gariep LM	Eastern		Green Drop





		Cape		
Thabazimbi	Thabazimbi LM	Limpopo	> 920 000	Outstanding
Tzaneen	Greater Tzaneen LM	Limpopo	Green Drop	Outstanding
Tsitsikama (Stormsrivier)	Kou-Kamma LM	Eastern Cape		Green Drop
Upington	Khara Hais LM	Northern Cape	Green Drop	58 000
Utrecht	eMadlangeni LM	KwaZulu- Natal		Green Drop
Uilekraalsmont		Western Cape		Green Drop
Vanderbijlpark	Emfuleni LM	Gauteng		Green Drop
Vaalharts		Northern Cape		Green Drop
Volksrust	Dr Pixley Ka Isaka LM	Mpumalanga		17 000
Vredenburg	Saldanah Bay LM	Free State		44 000
Vredendal (Matzikama)	Matzikama LM	Western Cape	Green Drop	Green Drop
Vryburg	Naledi LM	North West	> 87 000	Green Drop
Vryheid	Abaqulusi LM	KwaZulu- Natal		Green Drop
Warmbad	Bela-Bela LM	Limpopo	> 1 000 000	> 1 000 000
Williston	Karoo Hoogland LM	Northern Cape	Green Drop	Green Drop
Winburg	Masilonyana LM	Free State	> 2 000	Green Drop
Witbank	eMalahleni LM	Mpumalanga		2 800
Zambezi	Tshwane Metro	Gauteng		Outstanding
Zeerust	Ramotshere Moiloa LM	North West	> 1 000 000	Outstanding
Mafikeng	Mafikeng LM	North West		7 300
Ventersdorp	Ventersdorp LM	North West		Green Drop

Action plan

AfriForum's national water monitoring campaign in 2013 known as the Blue and Green Drop campaign was conducted in various branches of AfriForum across the country. The outcome of the 2013 report indicated several issues that have been and are being addressed as we speak.

The 2013 report will be used as a constant against which the same infrastructure and all the other AfriForum branch towns will be evaluated in 2014.





The process entailed the following:

- 1. Water samples in 115 branches representing all the provinces have been taken and were accurately collected.
- 2. Water samples were analysed and the action plans were based on the results.
- 3. Letters are being served on Municipalities as we speak which will communicate the issues that must be addressed, asking the municipality to resolve the issues in a timeous manner. These letters demand the following:
 - The letters provide municipalities until 15 April 2014, to respond with a comprehensive action plan which must include due dates to address the issues;
 - ii) The Water Use Licence of each of its Waste Water Treatment Works;
 - iii) The Waste Management Licence of each of its Waste Water Treatment Works.
- If municipalities do not resolve issues accordingly, legal action and the possibility of opening a criminal case against the administrative officer will be determined.

AfriForum strongly believes that municipalities will cooperate and resolve these critical issues to ensure a safe and healthy environment to everyone in South Africa.

Conclusion

The Project indicates the need for political will to utilise, maintain, protect, conserve and manage our water resources and infrastructure.

There is a great need for the reviewing of current water services authorities, restructuring of personnel and a thorough investigation into the possibility of privatisation of water and sewerage infrastructure.

Apparently, not all municipalities regard water purification as a high priority and those who negligently refuse to comply with standards will be pointed out and urged by legal means to comply.

The issue of water quality is a clear indication of failing municipal infrastructure and management, and AfriForum is concerned that this situation will worsen at the expense of consumers.





AfriForum will continue to monitor the water quality in South Africa to ensure healthy drinking water and to protect and conserve these essential natural resources for future generations to enjoy.

